20 Ways to Raise a Book–Smart Baby

Early Literacy Experiences for Babies and Toddlers

- Read to your child daily from birth on. Read several times during the day, even if it's for just a few minutes at a time.
- 2 When your baby begins to handle his own books, give him board books with heavy pages, rounded edges, and uncluttered pictures. Around 12 months, share lift-the-flap books for peekaboo experiences. When toddlers are ready, choose books with paper pages and just one or two sentences per page.
- 3 Invite your toddler to help pick out books. And yes, it's good to read her favorites over and over again, as she will begin to recognize words.
- Talk about the pictures—both illustrations and photographs. Ask simple "what" questions, point to words occasionally, and eventually let your child help turn pages.
- 5 Do not attempt to teach your child to read. (No drilling or memorizing!) Your reading experiences together should always be fun.
- 6 W
 - When your baby makes sounds, imitate them. After repeating his sounds a few times, make new sounds for him to imitate.
- 7 Talk to your child during everyday activities and daily routines. Introduce new and unusual words to her.
- 8 Provide experiences that allow you to introduce new words to your child. For example, at the zoo or on a farm you can introduce animal names and sounds; on a nature walk, introduce plant and insect names.
- 9 When you are at a store, the post office, a restaurant, or any other public place, point to words on the signs that are everywhere and read them to your child.
- 10 Read, sing, and chant nursery rhymes with your child. Make up motions to go with the rhymes.

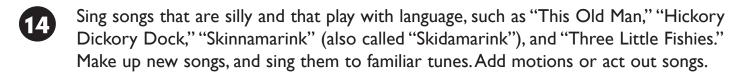
Share lap rhymes, finger and hand rhymes, toe and foot rhymes, and bounce rhymes daily. Examples are "Where Is Thumbkin?" and "This Little Piggy." If you don't know any, you can always make them up. Your child will love the interaction.



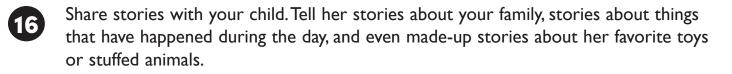
Sing songs with your child every day. And don't worry about singing in tune—your child doesn't care!



Sing songs slowly so that your child can hear the different sounds that make up each word. In children's songs, there is a distinct note for every syllable in a word, making it easier to hear those sounds.



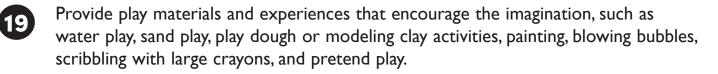
5 Share all kinds of music styles with your child, and let him play simple instruments, such as wrist bells, shakers, rattles, or maracas.



5 Share wordless books with your child, telling the story from the pictures (a young toddler can help). You can also use a photograph as the inspiration for any story.



Turn off the TV, and play with your child every day. The American Academy of Pediatrics recommends no television for children younger than two years.





When grandparents, relatives, or friends ask for gift suggestions for birthdays and other occasions, recommend books!



© Demco, Inc. 2015 • demco.com/upstart